

Introduction to Docker Containers

Contents

The challenge

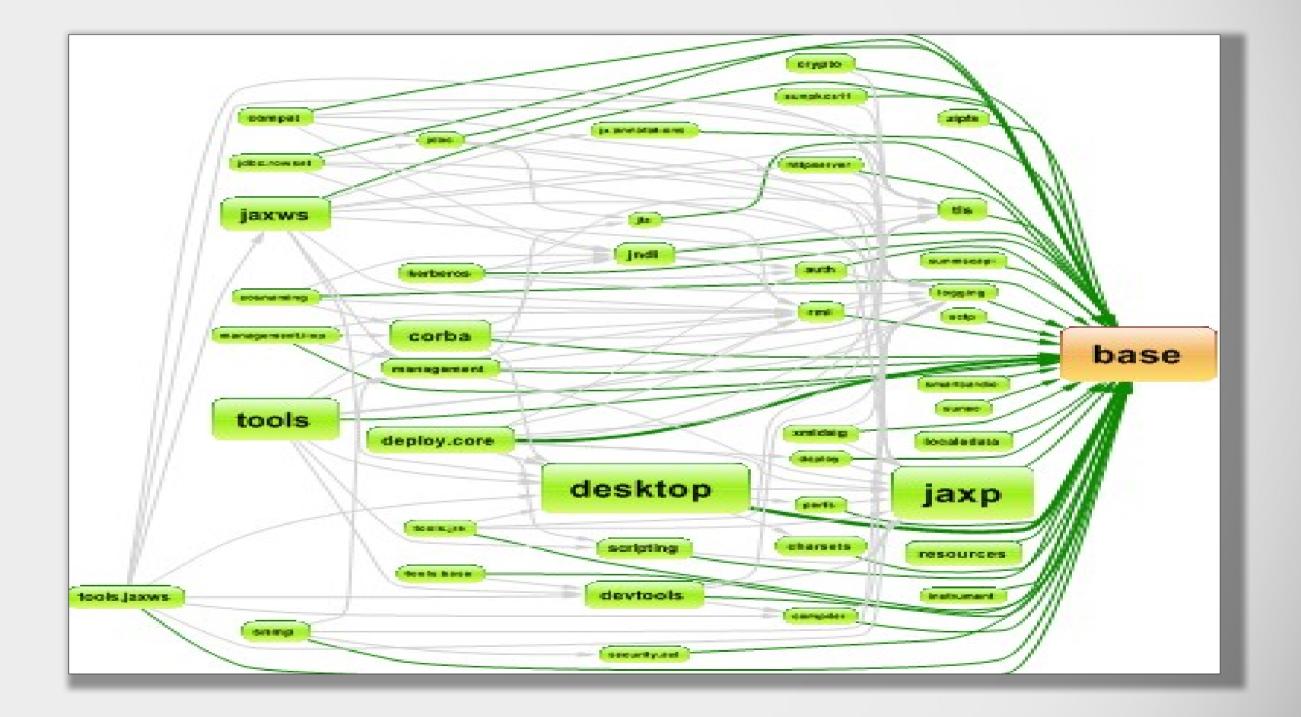
- The Solution
- Containers vs. VMs
- What is Docker and Why people care: Separation of Concerns
- Why They Work?
- **Docker Components**
- **Docker Architecture**
- Use Cases
- Ecosystem





The dependency hell

- pip : Python
- Gem: Ruby
- npm: Node.js
- Composer: PHP

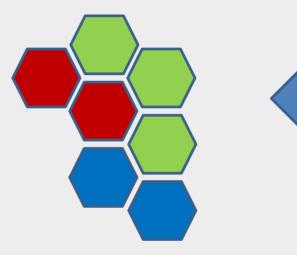


Challenges

Thin app on mobile, tablet



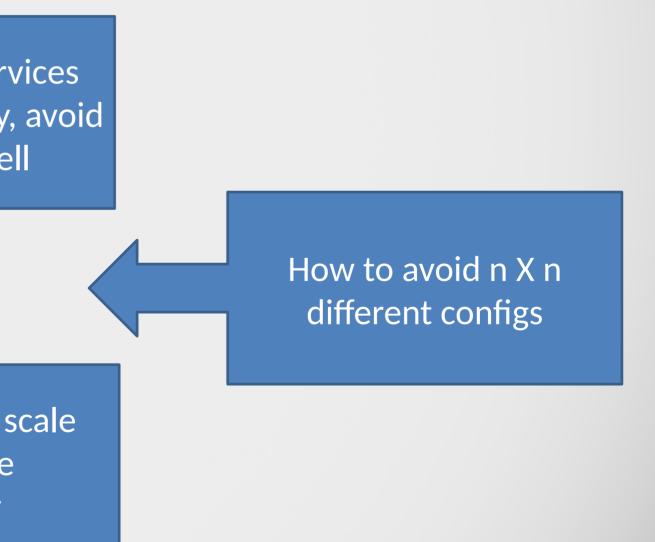
Assembled by developers using best available services



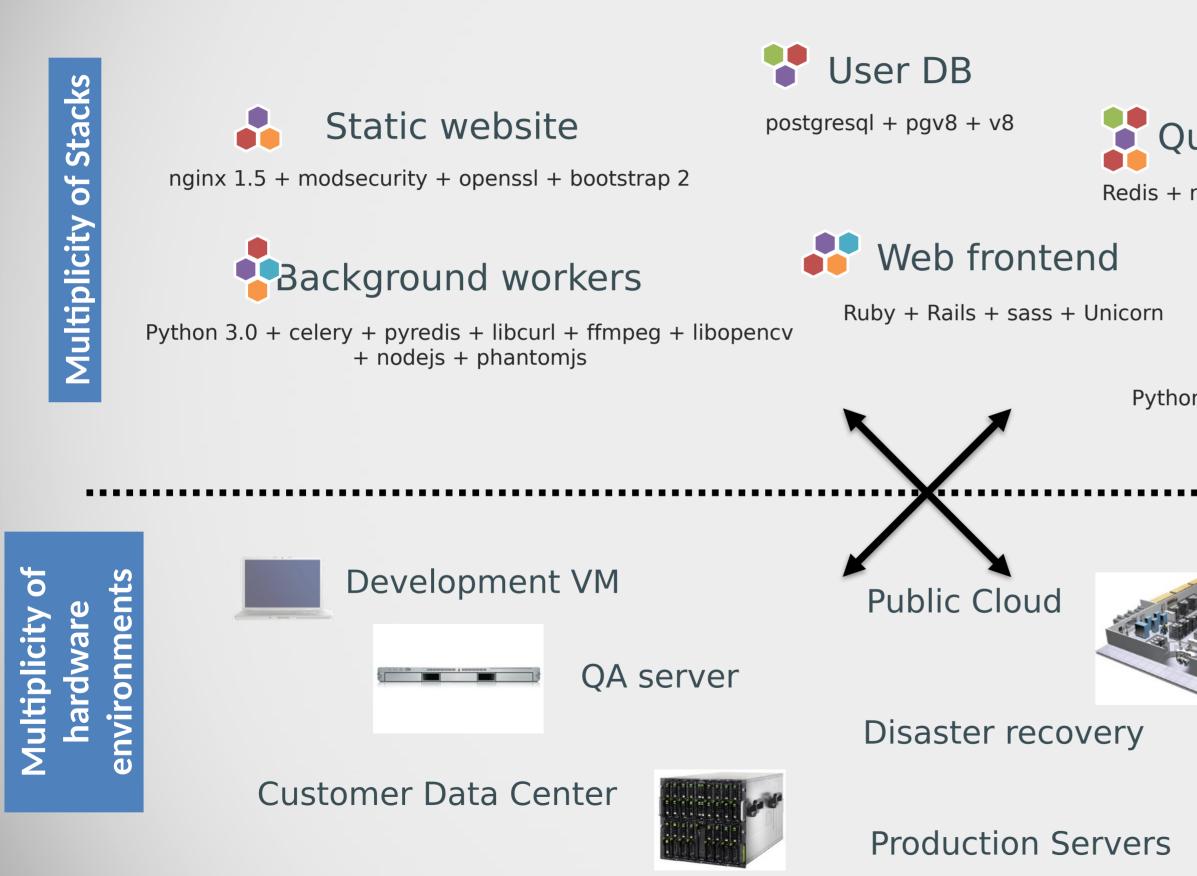
How to ensure services interact consistently, avoid dependency hell

Running on any available set of physical resources (public/private/ virtualized)





The Challenge










Python 2.7 + Flask + pyredis + celery + psycopg + postgresqlclient

Production Cluster



-
-

Contributor's laptop 😑

Can I migrate smoothly and quickly?

The Matrix From Hell

				Server				
		Developm ent VM	QA Server	Single Prod Server	Onsite Cluster	Public Cloud	Contribut or's laptop	Customer Servers
	Queue	?	?	?	?	?	?	?
	Analytics DB	?	?	?	?	?	?	?
	User DB	?	?	?	?	?	?	?
•	Background workers	?	?	?	?	?	?	?
	Web frontend	?	?	?	?	?	?	?
•••	Static website	?	?	?	?	?	?	?







Cargo Transport Pre-1960

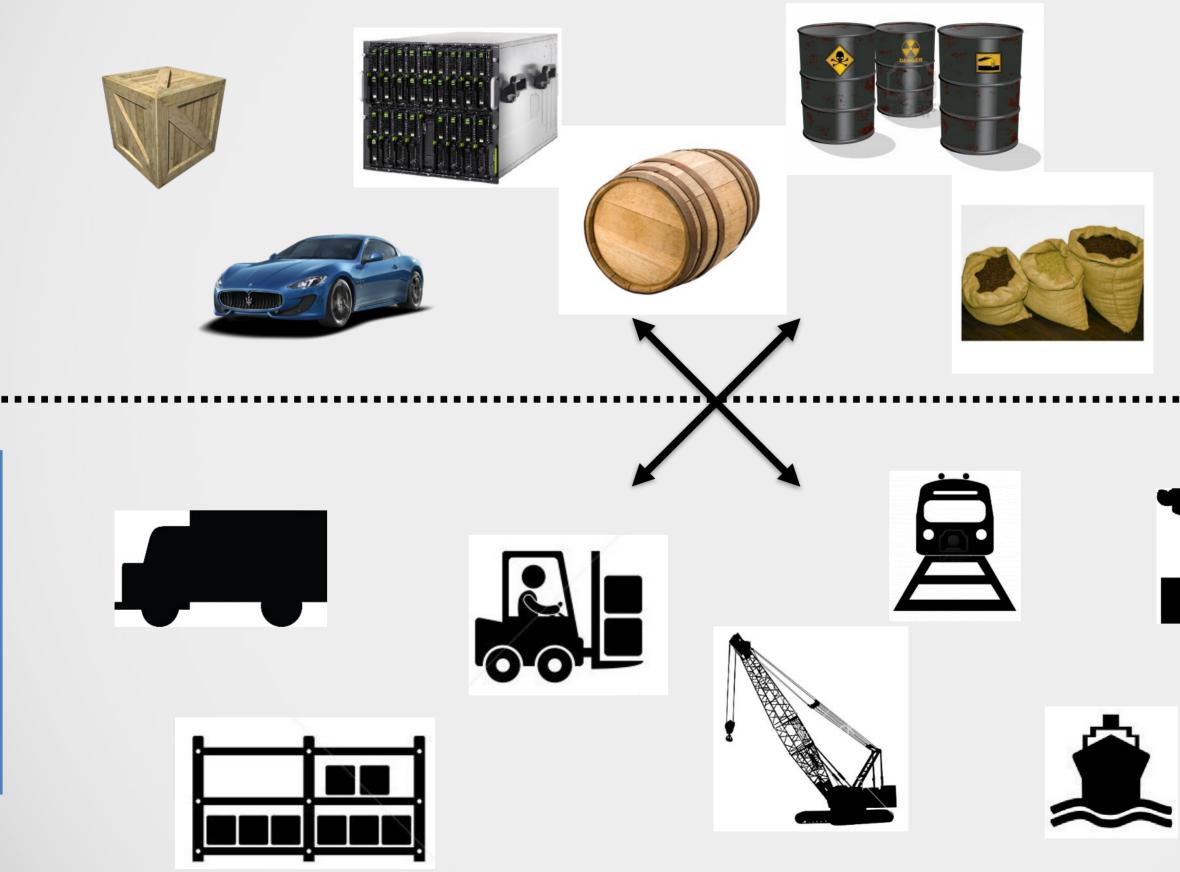
stori

transporting

Ö

methods

Multipilicity of



how 00 (D 0 next to spices spoog Worn coffee beans interact abou

(e.g. from boat to train Can and smoothly transp to truck Õ quickly







C The Solution


The Solution





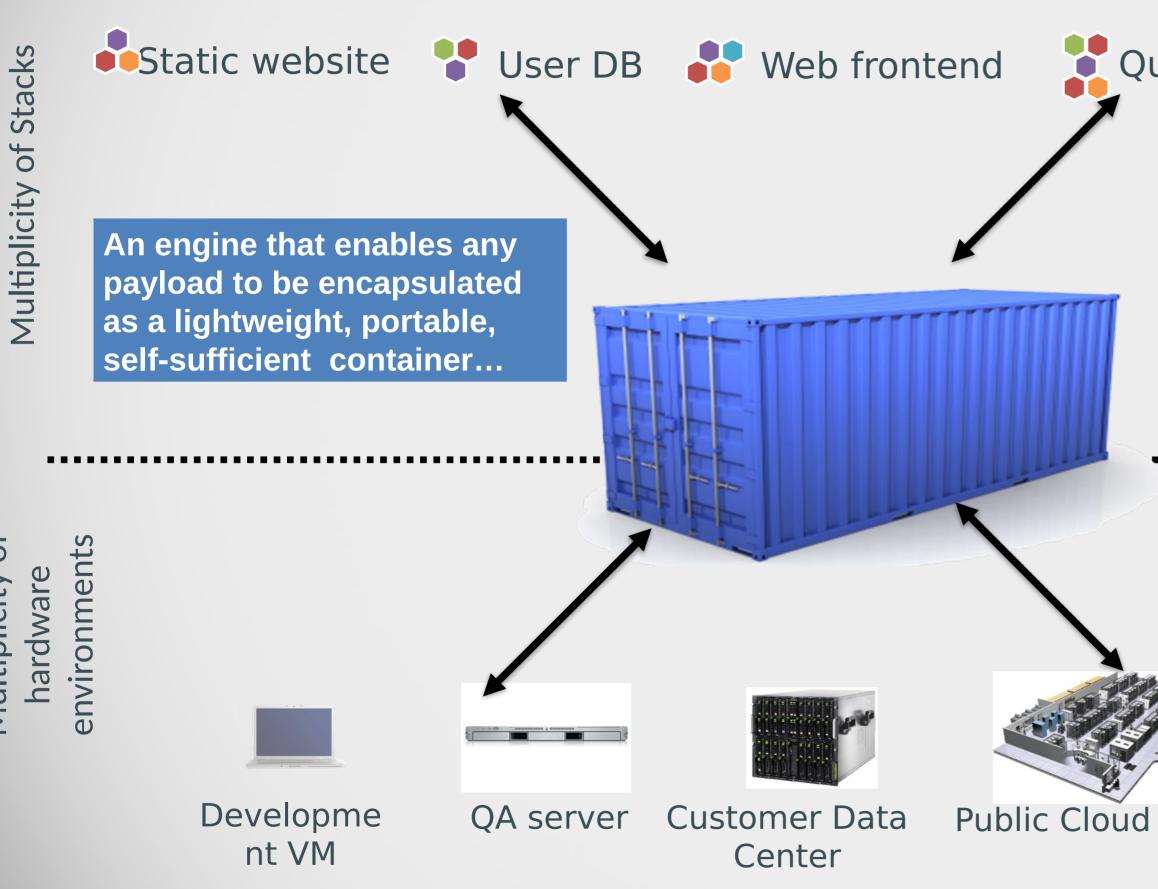
Linux Containers

An operating system-level virtualization method for running multiple isolated Linux systems (containers) on a single control host.





Docker is a shipping container system for code



Multiplicity of

Queue 🔒 Analytics DB

Do services and apps interact appropriately?

...that can be manipulated using standard operations and run consistently on virtually any hardware platform



Production Cluster



Contributor's laptop Can I migrate smoothly and quickly

Docker eliminates the matrix from Hell

•	Static website					
•••	Web frontend					
	Background workers					
	User DB					
	Analytics DB					
	Queue					
		Developm ent VM	QA Server	Single Prod Server	Onsite Cluster	Public Cloud







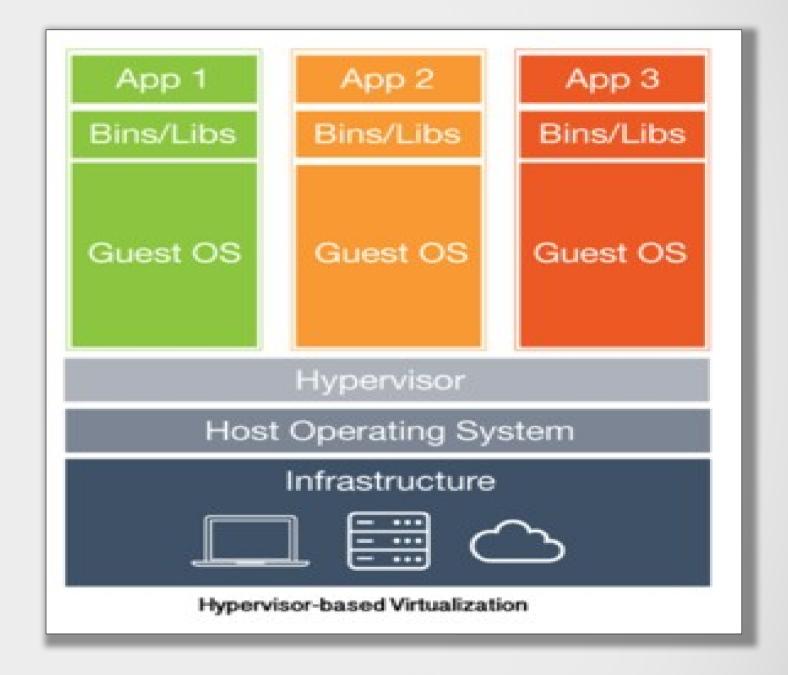




VMs vs. Containers

VMs

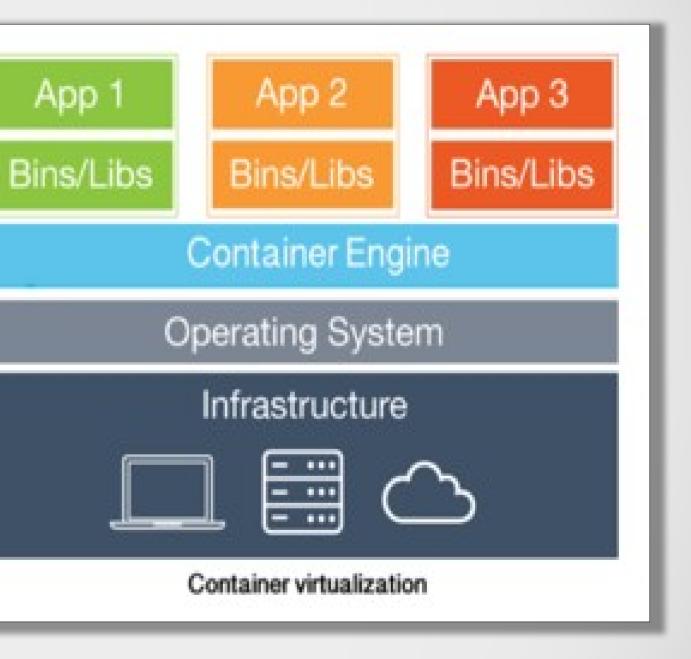






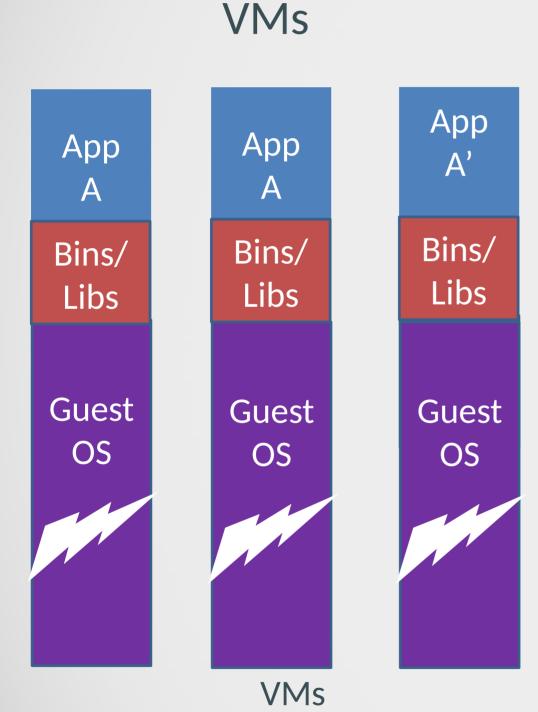
Containers







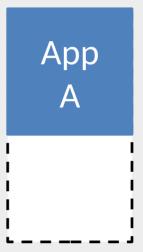
Why are containers lightweight?

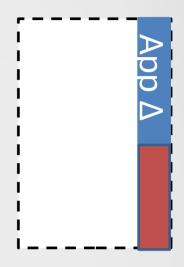


Every app, every copy of an app, and every slight modification of the app requires a new virtual server App A Bins/ Libs

Original App (No OS to take up space, resources, or require restart)

Containers



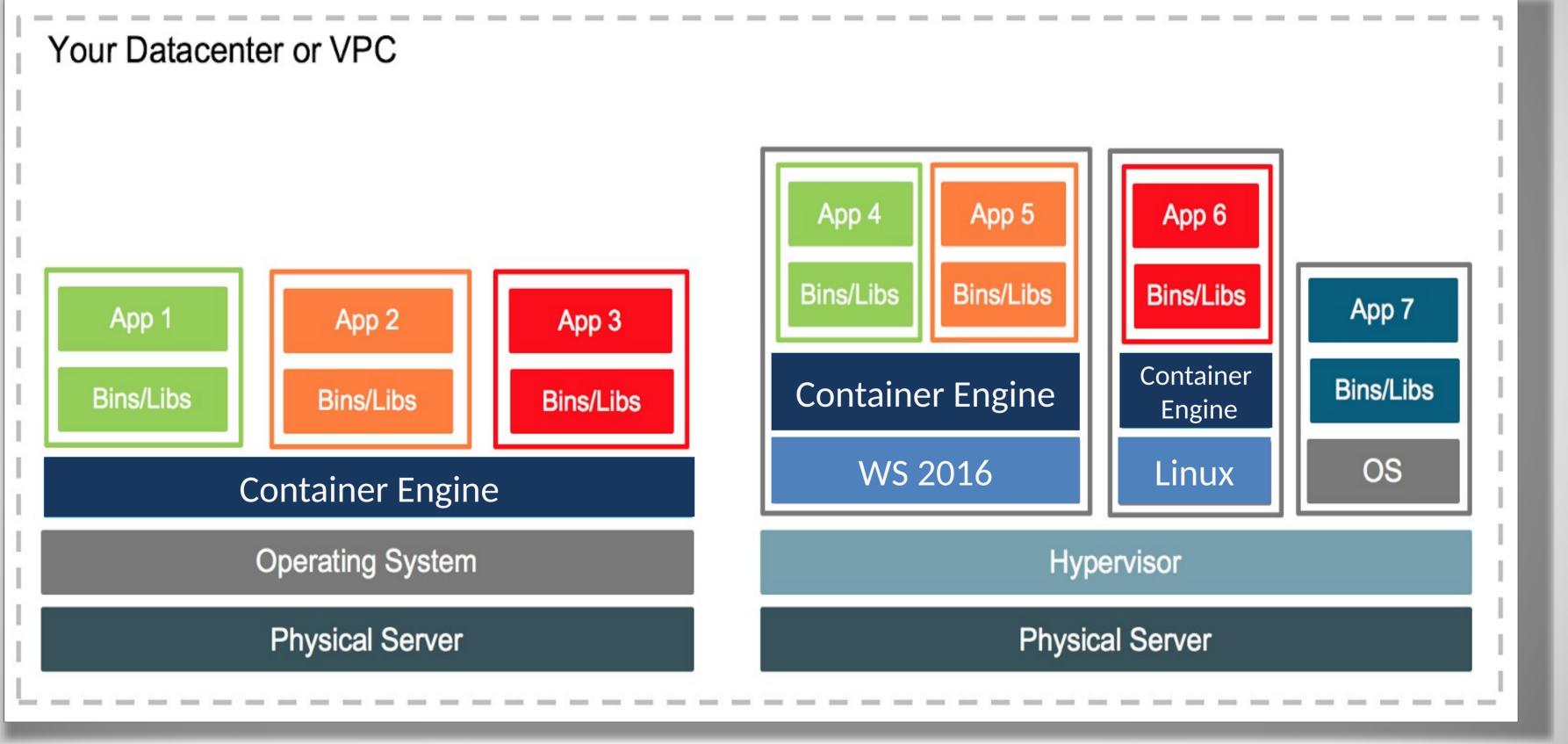


Copy of App No OS. Can Share bins/libs

Modified App

Copy on write capabilities allow us to only save the diffs Between container A and container A'

They're different, not mutually exclusive





VMs vs. Containers

	VMs
Security	More isolated
Size	GBs
Provision	Mins
OS	More flexible



Containers

Less isolated

MBs

Secs

Less flexible







What is Docker and Why people care

What is Docker?

- Docker is "a platform for developers and sysadmins to develop, ship, and run applications", based on containers.
- Docker is open-source, mainly created in Go and originally on top of libvirt and LXC.
- Docker simplifies and standardizes the creation and management of containers.







www.docker.com/enterprise

To Ops



Why Developers Care

• Build once, run anywhere

-A clean, safe, hygienic and portable runtime environment for your app.

- -No worries about missing dependencies, packages and other pain points during subsequent deployments.
- -Run each app in its own isolated container, so you can run various versions of libraries and other dependencies for each app without worrying.
- -Automate testing, integration, packaging...anything you can script.
- Reduce/eliminate concerns about compatibility on different platforms, either your own or your customers.



Why Devops Cares?

• Configure once, run anything

- -Make the entire lifecycle more efficient, consistent, and repeatable.
- -Increase the quality of code produced by developers.
- -Eliminate inconsistencies between development, test, production, and customer environments.
- -Support segregation of duties.
- -Significantly improves the speed and reliability of continuous deployment and continuous integration systems.
- Because the containers are so lightweight, address significant performance, costs, deployment, and portability issues normally associated with VMs.



Why They Work?



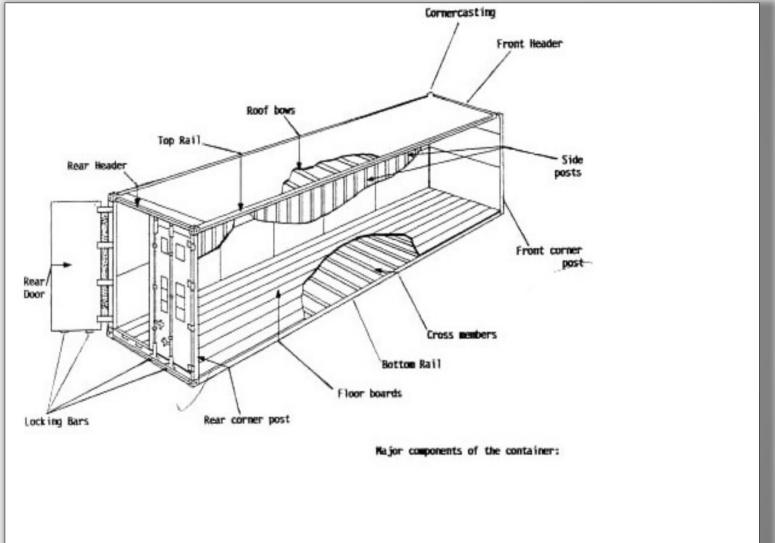
Why it works - separation of concerns

Operation person Worries about what's "outside" the container

- Logging
- Remote access
- Monitoring
- Network config

Developers Worries about what's "inside" the container

- His code
- **His Libraries**
- His Package Manager
- His Apps
- His Data



More technical explanation

WHY

Run everywhere

• Regardless of kernel version (2.6.32+) O Regardless of host distro

- O Physical or virtual, cloud or not
- O Container and host architecture must match*

• High Level—It's a lightweight VM

- O Own process space
- 0 Own network interface
- O Can run stuff as root
- O Can have its own /sbin/init (different from
 - host)

Run anything

^O If it can run on the host, it can run in the container

• Low Level—It's chroot on steroids

- O Can also not have its own /sbin/init
- O Container=isolated processes
- O Share kernel with host
- ^O No device emulation (neither HVM)
 - nor PV) from host)
- 0 <<application container>>

WHAT

0 <<machine container>>

Consider a case where a company wants to test an application at scale and are using full-clone virtual machines. Full-clone VMs in the best scenario take several **minutes** to boot, and most virtual machine management platforms can only boot a handful machines simultaneously. Based on these factors standing up 1,000 full-clone virtual machines could hours if not **days**. Meaning the test cycle itself could take days if not **weeks**.

By contrast, the same application running inside of a Docker container can be started in less than half a **second**. Standing up 1,000 containers becomes trivial. Test cycle times can be slashed from days to **hours**. This can translate into measurable savings as well as increased agility.




Docker Components

Docker components




Docker Image

The basis of a Docker container. Represents a full application




Docker Container

The standard unit in which the application service resides and executes



Docker Engine

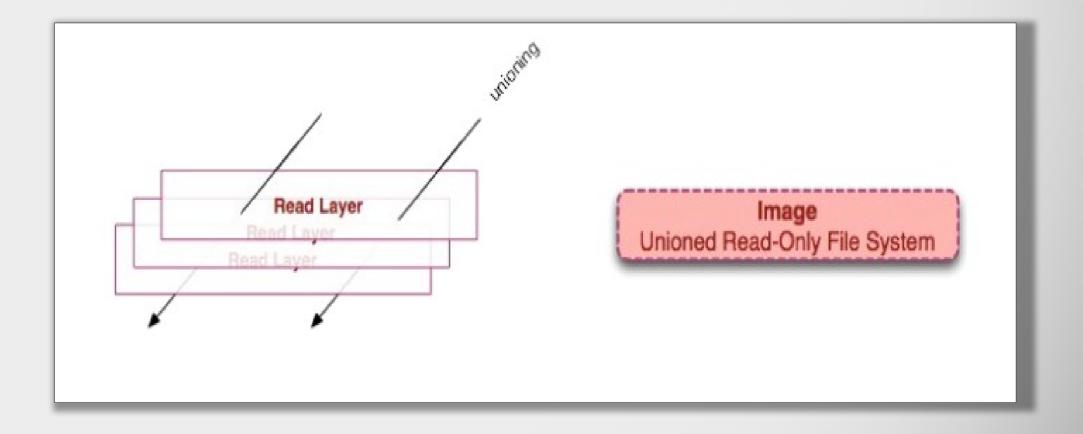
Creates, ships and runs Docker containers deployable on a physical or virtual, host locally, in a datacenter or cloud service provider



Registry Service (Docker Hub or Docker Trusted Registry) Cloud or server based storage and distribution service for your images

Images

- Read only template used to create containers
- Build by you or other docker users
- Stored in the docker hub or you local registry
- Every image starts from base image
- Include:
 - Application
 Dependencies
 - Libraries
 - Binaries
 - Configuration files



Containers

- Isolated application platform
- Containers everything needed to run you application
- Based on one or more images
- **Docker containers launched from Docker image**
- When Docker container runs, it adds a read-write layer on top of the image

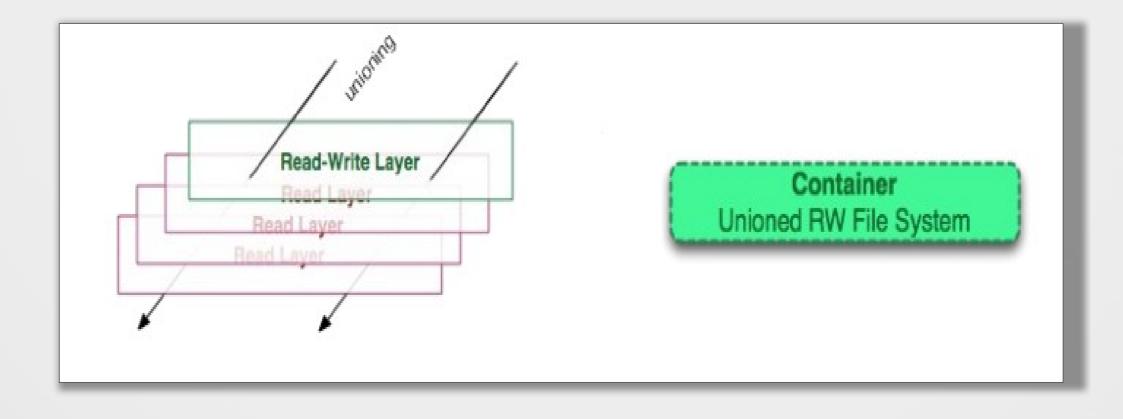
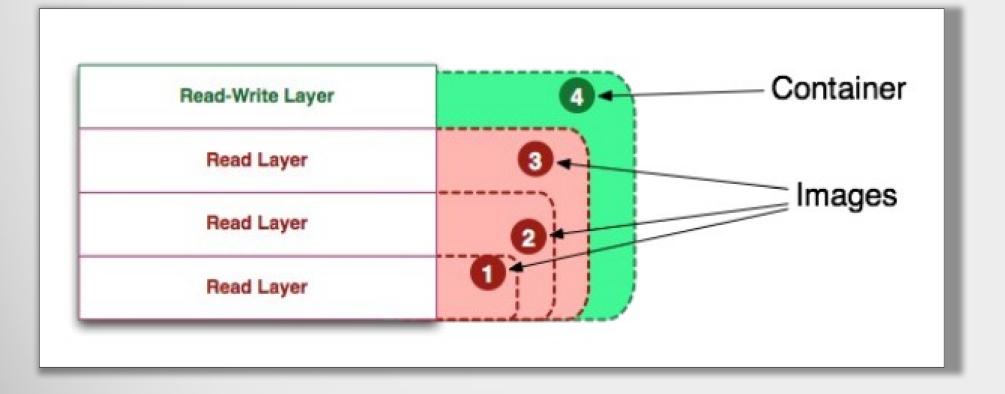
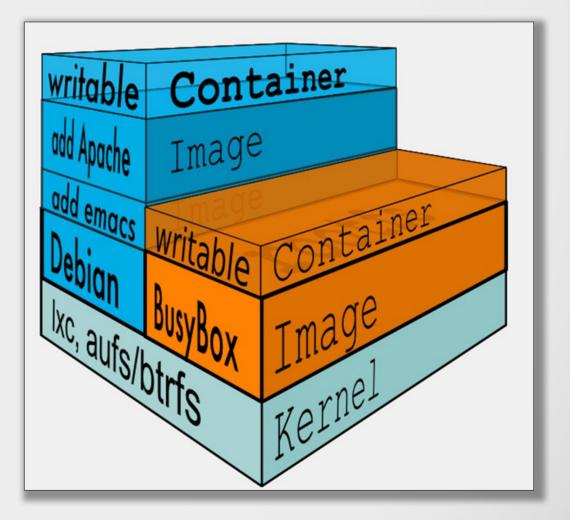


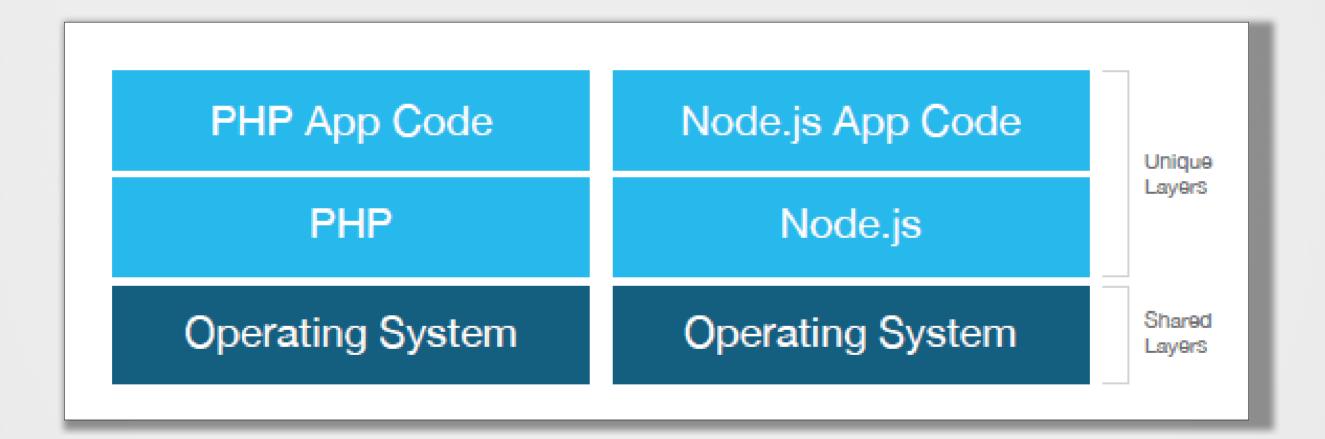
Image vs. Container

- Docker Image is a class
- **Docker Container is a instance of class**





Docker will not only share the base image between containers, but it will also share the same layers between different images.



Docker File

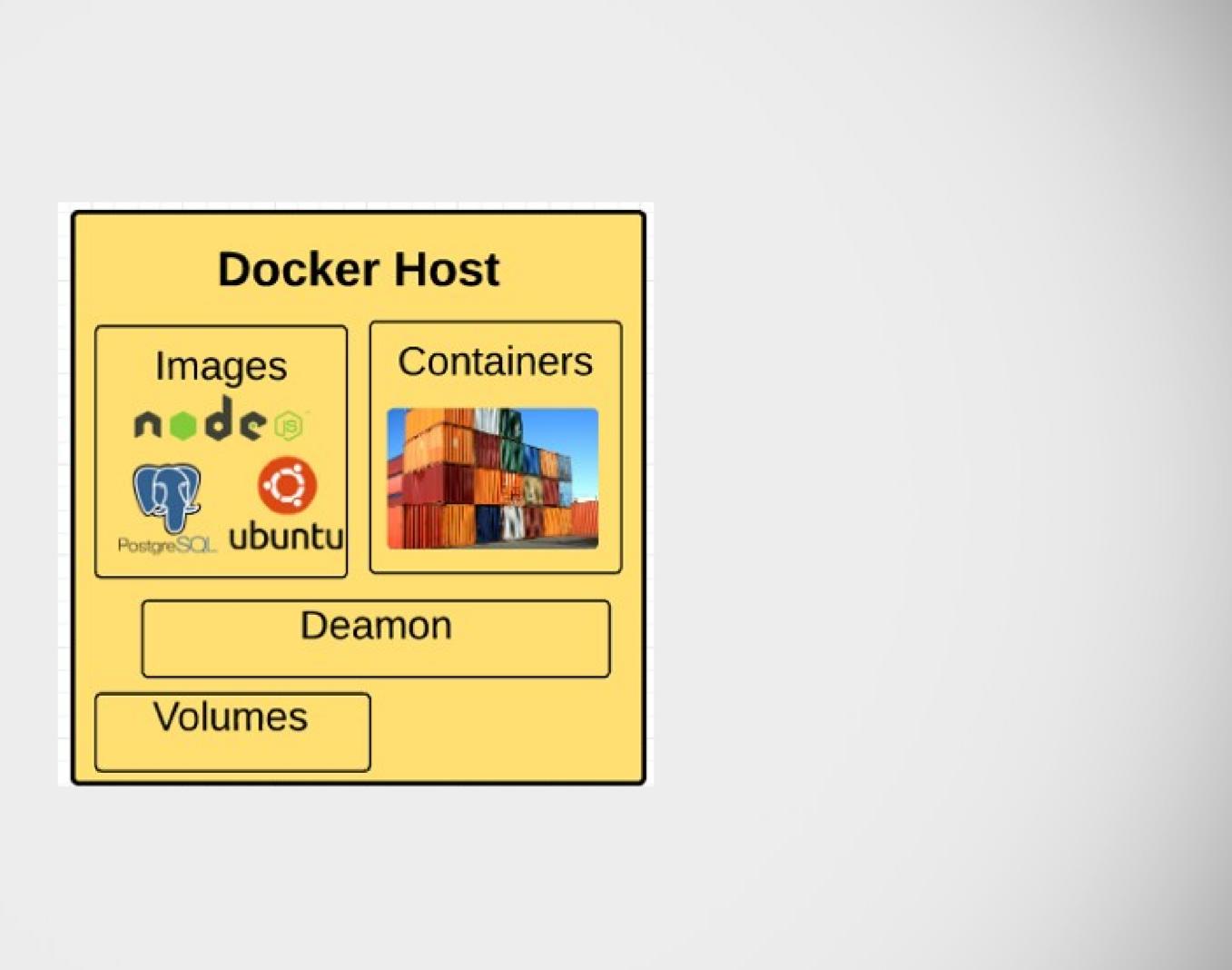
- Dockerfile is instructions to build Docker image
 - How to run commands
 - Add files or directories
 - Create environment variables
 - What process to run when launching container
- Result from building Dockerfile is Docker image

```
1 # Start with ubuntu 14.04
2 FROM ubuntu: 14.04
3
4 MAINTAINER preethi kasireddy iam.preethi.k@gmail.com
5
6 # For SSH access and port redirection
7 ENV ROOTPASSWORD sample
8
9 # Turn off prompts during installations
10 ENV DEBIAN_FRONTEND noninteractive
11 RUN echo "debconf shared/accepted-oracle-license-v1-1 select true" | debconf-set-selections
   RUN echo "debconf shared/accepted-oracle-license-v1-1 seen true" | debconf-set-selections
12
13
14 # Update packages
15 RUN apt-get -y update
16
17 # Install system tools / libraries
18 RUN apt-get -y install python3-software-properties \
19
        software-properties-common \
        bzip2 ∖
21
       ssh ∖
22
        net-tools \
23
        Vim \
24
        curl \
25
        expect \
        git \
27
        nano \
28
        wget \
29
        build-essential \
3.0
        dialog \
31
        make \
32
        build-essential \
33
        checkinstall \
34
        bridge-utils \
35
        virt-viewer \
        python-pip \
37
        python-setuptools \
3.8
        python-dev
39
40 # Install Node, npm
    RUN curl -sL https://deb.nodesource.com/setup_4.x | sudo -E bash -
41
     RUN apt-get install -y nodejs
42
43
44 # Add oracle-jdk7 to repositories
    RUN add-apt-repository ppa:webupd8team/java
45
46
47 # Make sure the package repository is up to date
48
    RUN echo "deb http://archive.ubuntu.com/ubuntu precise main universe" > /etc/apt/sources.list
49
50 # Update apt
51 RUN apt-get -y update
52
53 # Install oracle-jdk7
     RUN apt-get -y install oracle-java7-installer
54
55
    # Export JAVA_HOME variable
56
57
     ENV JAVA_HOME /usr/lib/jvm/java-7-oracle
```

58

58

```
59 # Run sshd
60 RUN apt-get install -y openssh-server
61 RUN mkdir /var/run/sshd
62 RUN echo "root:$ROOTPASSWORD" | chpasswd
63 RUN sed -i 's/PermitRootLogin without-password/PermitRootLogin yes/' /etc/ssh/sshd_config
65 # SSH login fix. Otherwise user is kicked off after login
66 RUN sed 's@session\s*required\s*pam_loginuid.so@session optional pam_loginuid.so@g' -i /etc/pam.d/s
68 # Expose Node.js app port
71 # Create tap-to-android app directory
72 RUN mkdir -p /usr/src/my-app
73 WORKDIR /usr/src/my-app
75 # Install app dependencies
76 COPY . /usr/src/my-app
77 RUN npm install
79 # Add entrypoint
80 ADD entrypoint.sh /entrypoint.sh
81 RUN chmod +x /entrypoint.sh
82 ENTRYPOINT ["/entrypoint.sh"]
84 CMD ["npm", "start"]
```



Dockerfile – Linux Example


```
🛛 our base image
 2 FROM alpine:latest
 3
4 # Install python and pip
 5 RUN apk add --update py-pip
 6
 7 # upgrade pip
8 RUN pip install --upgrade pip
 9
10 # install Python modules needed by the Python app
11 COPY requirements.txt /usr/src/app/
12 RUN pip install -- no-cache-dir -r /usr/src/app/requirements.txt
13
14 # copy files required for the app to run
15 COPY app.py /usr/src/app/
16 COPY templates/index.html /usr/src/app/templates/
17
18 # tell the port number the container should expose
19 EXPOSE 5000
20
21 # run the application
22 CMD ["python", "/usr/src/app/app.py"]
```

- Instructions on how to build a Docker image
- Looks very similar to "native" commands
- Important to optimize your Dockerfile

Docker Orchestration

• Problems with standalone Docker Running a server cluster on a set of Docker containers, on a single Docker host is vulnerable to single point of failure!






Docker Compose


- Tool for defining and running multi-container
- applications with Docker in a single file
- Fast, isolated development environments using Docker.
- Quick and easy to start.





Docker Swarm

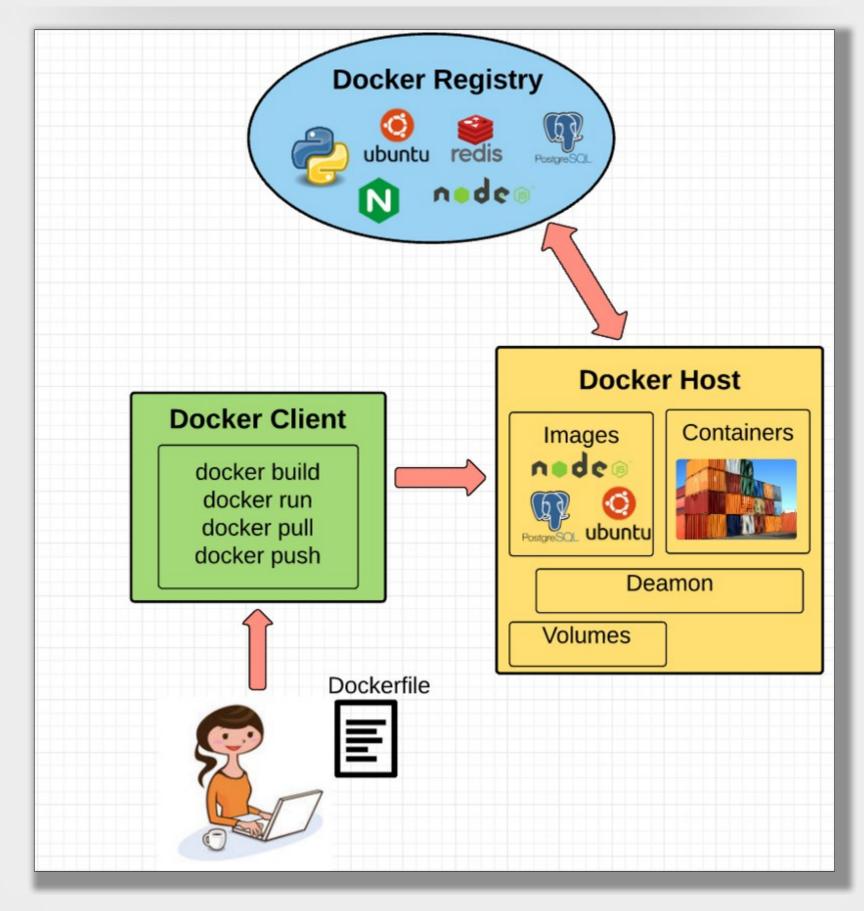
- Native Clustering System
- Clustering (management) for Docker.
- Manage multiple Docker daemons.
- Distribute workloads.





Docker Architecture

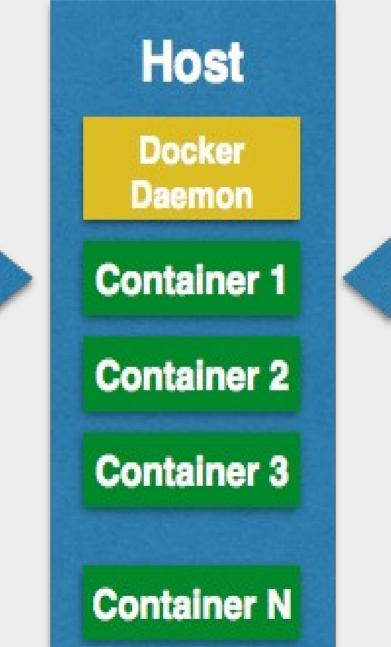
Docker Architecture

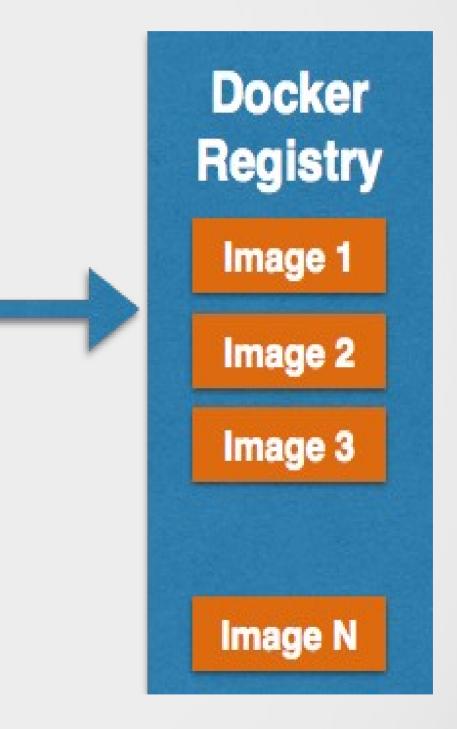


Docker Architecture

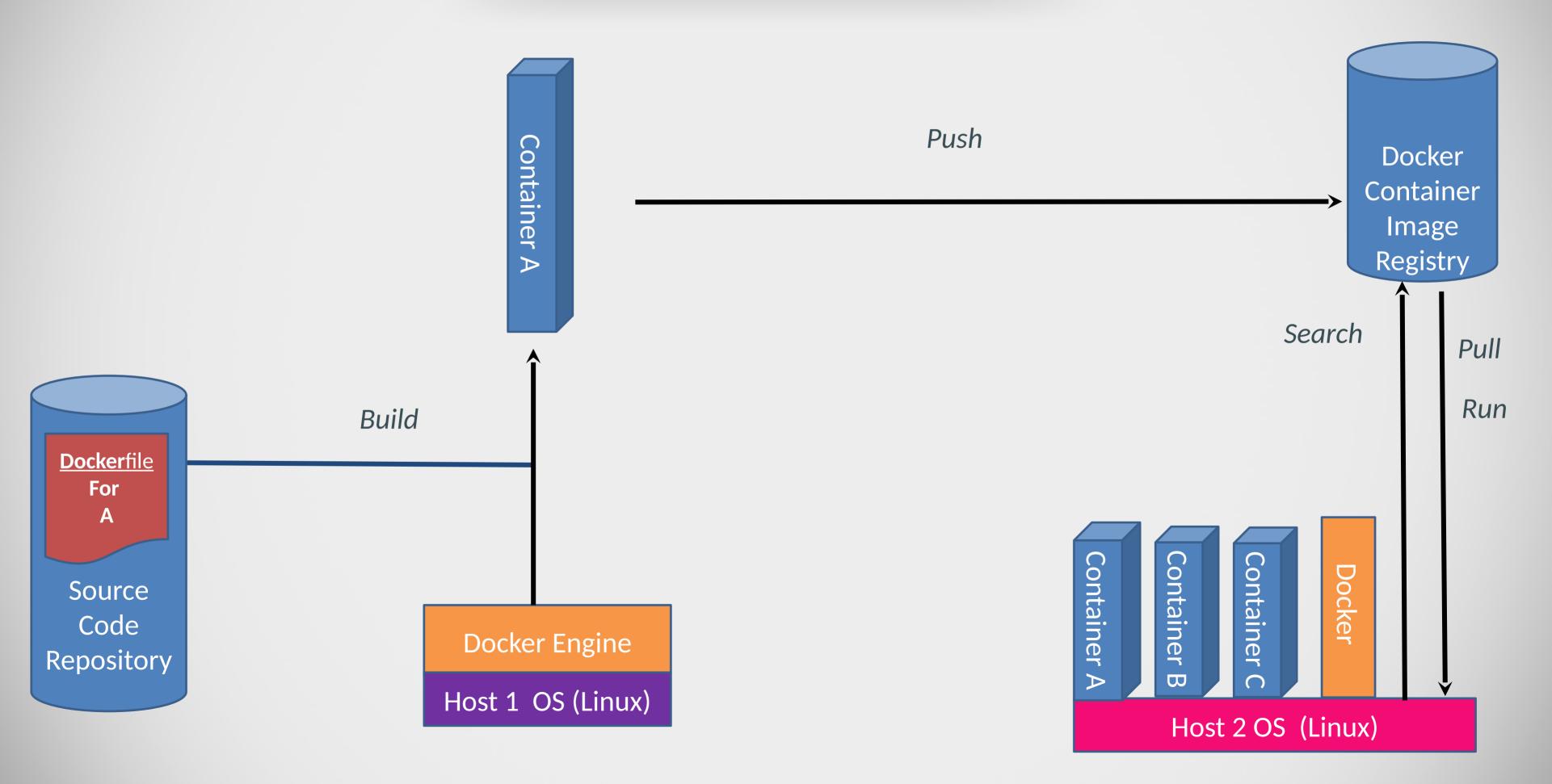


docker pull docker run docker ...

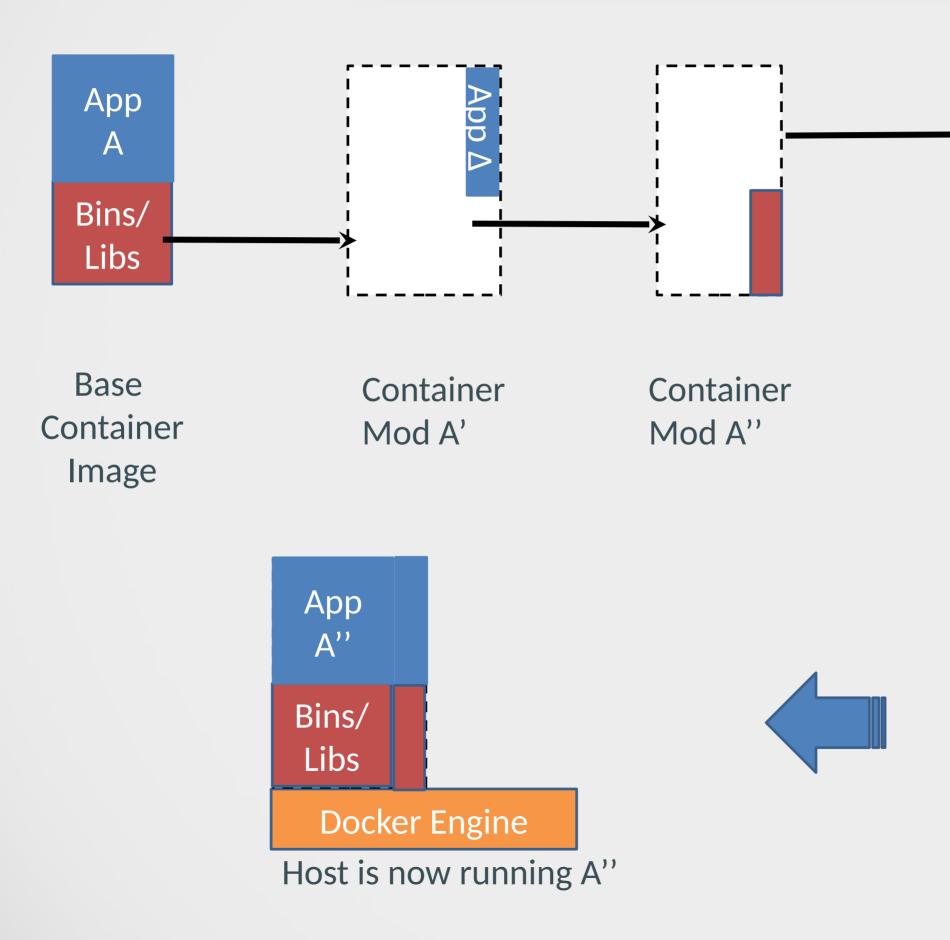


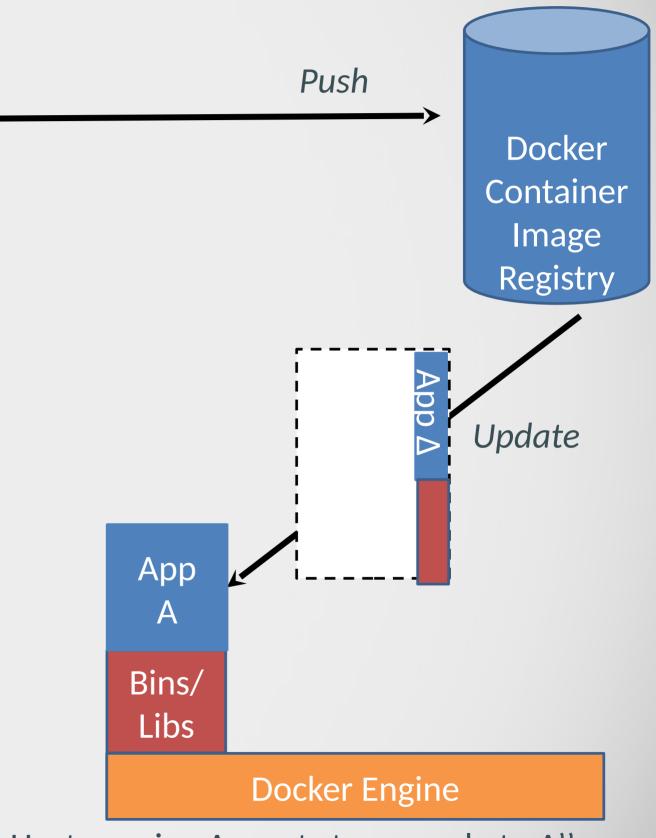


What are the basics of the Docker system?



Changes and Updates





Host running A wants to upgrade to A". Requests update. Gets only diffs



Use Cases

Ted Dziuba on the Use of Docker for Continuous Integration at Ebay Now

• Sasha Klizhentas on use of Docker at Mailgun/Rackspace

- Sebastien Pahl on use of Docker at CloudFlare
- Cambridge HealthCare
- Red Hat Openshift and Docker



Ecosystem Support

Used By engineers at
























Thank You For Listening